

PHENIX CITY

SCHOOL SYSTEM SNAPSHOT: 2020 EDITION*
P.O. Box 460 | Phenix City, AL 36868 | (334) 298-0534, Ext. 102

Superintendent

William R. Wilkes

Board Members

Dr. Almesha Patrick, Rev. Brady Baird, Patricia Alexander, Fran Ellis, Will Lawrence, Rev. Samuel Estrada, Todd Stanfill

By the Numbers

	Schools ¹	12
V ₁	Students/ADM ²	6,989
×	Free & Reduced Lunch	68%
	Community Eligibility Program	46%
	Number of Route Buses ³ State-Funded Buses ⁴	_
	Students Bused	
Å	Full-Time Employees Teachers	812 444
	Principals/ Assistant Principals	23
	Counselors	16
	Librarians	12
	Other Certified Employees	16
	Support Personnel	301

¹ Schools with enrollment, including Alternative and Career Technical Education



\$4,462,166

Cost of One Month's Operation 5

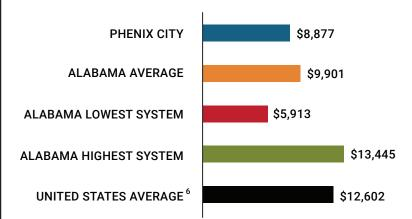


1.84

Number of Months Reserve Balance

Compare Your School System

Total Per-Pupil Expenditures (PPE)



Phenix City

Per Pupil Expenditures

Federal PPE Rank 94
State PPE Rank 127
Local PPE Rank 72



Per Pupil Expenditures among 137 systems

OVERALL SYSTEM RANK 119

² Average Daily Membership

 $^{^{\}rm 3}$ Data collected in FY16 and used for FY18 funding

 $^{^{\}rm 4}$ Percent of school system bus fleet renewal eligible for state funding

 $^{^{\}rm 5}$ Calculation excludes Transportation Fleet Renewal and Public School Fund Capital Outlay

 $^{^{\}rm 6}$ 2017-2018 NEA Rankings of the States

School System Revenue

How was your school system funded?¹

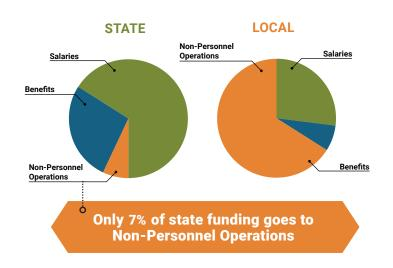


School System Spending

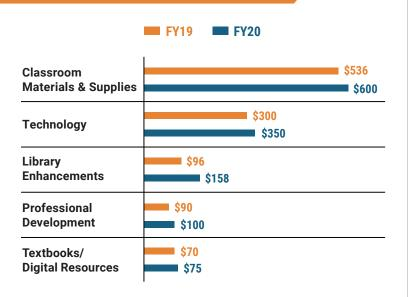
How did your school system spend state & local dollars?¹

	STATE SPENDING 2,3	LOCAL SPENDING ²
Salaries	\$28,025,659	\$3,302,356
Benefits	\$11,418,621	\$887,182
Non-Personnel Operations	\$3,153,504	\$8,159,661
TOTAL	\$42,597,784	\$12,349,199

Revenues and expenditures may contain nominal variances



Instructional Support



Educational Advancement & Technology Fund



⁴These one-time supplemental funds may be used for repairs and deferred maintenance, classroom instructional supplies, insurance for facilities, transportation, technology and school safety measures.

System Debt

TOTAL DEBT 5 DEBT PER STUDENT \$57,076,615 \$8,167

⁵The debt totals in system audit reports may differ due to audit adjustments



Sally Smith, J.D. *Executive Director*

Lissa Tucker, J.D.Director of Government Relations

43 South Jackson Street Montgomery, Alabama 36104

1-800-562-0601 | AlabamaSchoolBoards.org

² Does not include debt service or capital outlay

³ Includes 10-mill match